Specifications Carolina-36

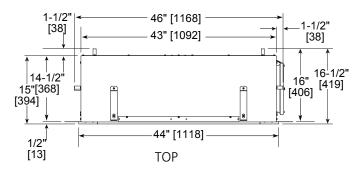


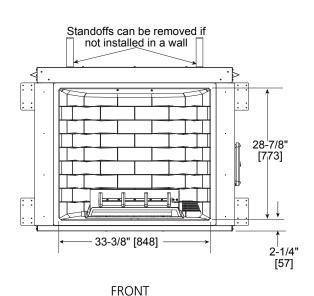
Please consult the manufacturer's installation manual for all details and requirements before making a final design layout decision.

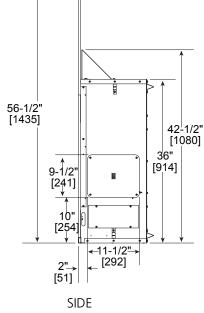
Carolina 36

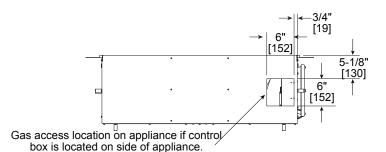
Outdoor Gas Fireplace

| MODEL | FRONT WIDTH | | BACK WIDTH | | HEIGHT Inside Fireplace | | DEPTH | | VIEWING AREA |
|-------------|-------------|---------|------------|---------|----------------------------|---------|--------|---------|-----------------|
| CARODG36I-B | Actual | Framing | Actual | Framing | Actual | Framing | Actual | Framing | 33-3/8 x 28-7/8 |
| | 44 | 48 | 43 | 48 | 42-1/2 | 42-3/4 | 16-1/2 | 17 | 33-3/6 X 26-7/6 |









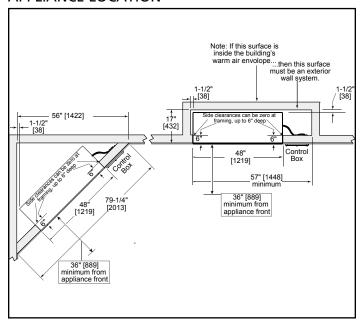
BOTTOM

Specifications Carolina-36

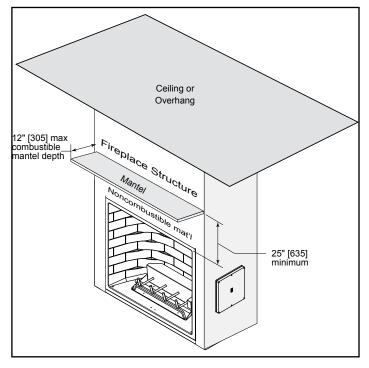
MINIMUM FIREPLACE CLEARANCES

| AREA | TO COMBUSTIBLES (in inches) | | |
|-----------------------------------|--------------------------------|--|--|
| CLEARANCE TO CEILING | 82 | | |
| COMBUSTIBLE/NON-COMBUSTIBLE FLOOR | 0 | | |
| FRONT OF APPLIANCE | 36 | | |

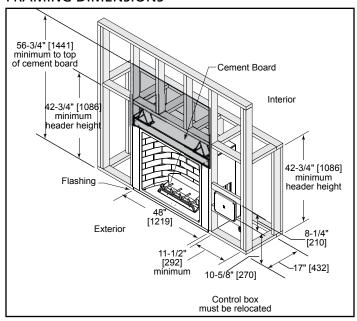
APPLIANCE LOCATION



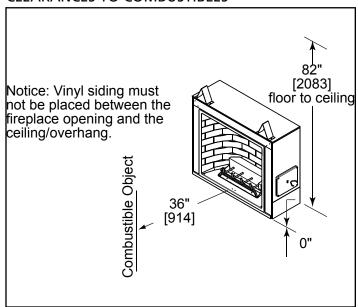
MANTEL PROJECTIONS



FRAMING DIMENSIONS



CLEARANCES TO COMBUSTIBLES



| PRODUCT LISTING CODES | | | | | |
|-----------------------|------------------|--|--|--|--|
| US | ANSI Z21.97-2008 | | | | |

Product information provided is not complete and is subject to change without notice. Product installation must adhere strictly to instructions accompanying product to avoid risk of fire and potential injury.

Additional information can be found online at www.fireplaces.com



