

# VENT-FREE FIREPLACES

### Boulevard Linear VFLL48FP

Spec Sheet



#### **ACTUAL DIMENSIONS**

53 3/4" W x 35" H x 10 15/16" D

#### **INCLUDES**

- Thermostat Remote (IP Models)
- FRBC Remote (Millivolt Models)

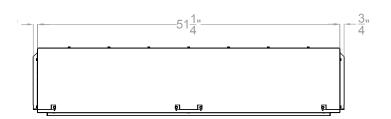
### TECHNICAL INFORMATION

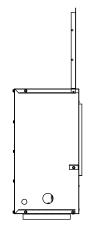
- Maximum heat output: 40,000 BTU (LP,Nat)
- Weight: 105 lbs.
- Type of Gas: LP or Natural
- Ignition Systems: Intermittent Pilot or Millivolt

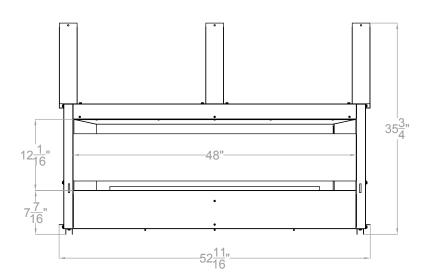
## FIELD INSTALLED ACCESSORIES

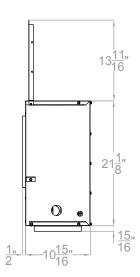
- Liner with Burner Cover: Black Porcelain, White Porcelain.
- Liner: Stainless Steel
- 4-piece Ceramic Fiber Driftwood Blue Bay log set
- Light Kit
- Decorative Crushed Glass
- Decorative Fronts: Tidewater: Hammered Pewter, Matte Black Rectangle: Matte Black

### VFLL48FP

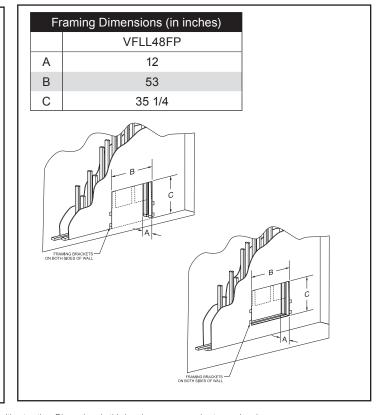








Clearances (in inches)							
	Α	В	С	D	Е	F	G
VFLL48FPOL	1/2	23	23	25	27	29	31
NON-COMBI MON-COMBI MNSTALLED OF FIREFLA	(AY BE	Natural Control of the Control of th	6° 6° 7° 7° 7° 7° 7° 7° 7° 7° 7° 7° 7° 7° 7°	12" - FINISHED  10" - 8"		T	G G



Empire is committed to continuous product improvement; specifications are subject to change without notice. Dimensions in this brochure are approximate; read and follow the framing dimensions in the owners manual supplied with your Empire product. Flame size, shape, and color will vary from photos. Our mantels feature natural veneers and hand-rubbed finishes – wood grain and color will vary. Adjust light levels and use "natural light" incandescent bulbs to enhance the dramatic look for your wooden mantel.

Member of the following industry associations:









This appliance is design-certified to the ANSI standard by:







SINCE 1932 Empire Comfort Systems Inc. 918 Freeburg Ave. Belleville, IL 62220-2623 info@empirecomfort.com 01/18